

# NOVOSTRICTIVE Transducer Touchless


TM<sub>1</sub>

Plug-in Flange Voltage

# **Mobile Applications**







#### **Special Features**

- For integration in pneumatic and hydraulic cylinders
- Touchless magnetostrictive measurement technology
- Operating pressure up to 350 bar, peaks up to 450 bar
- Ring-shaped position marker does not contact sensor
- Unlimited mechanical life
- No velocity limit for position marker
- Absolute output
- Outstanding accuracy performance up to 0.04 %
- Wide range of supply voltage
- Optimized for use in mobile applications with highest EMC requirements such as ISO pulses and high interferences to ISO 11452, exceeds E1 requirements
- Other configurations see separate data sheets

#### **Applications**

Hydraulic or pneumatic cylinders in

- Agricultural and forestry machinery
- Construction machines
- Vehicles with loading and unloading devices
- Vehicles with extension arms

The absolute position transducer can be used directly in-cylinder and thus enables a compact and cost-effective position measurement. The sensor consists of a stainless steel flange welded to a pressure tight rod and can therefore be used in harsh environments.

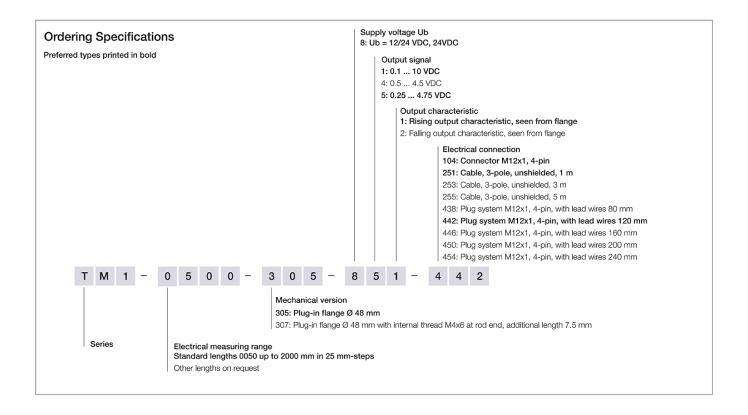
The magnetostrictive measuring technology offers excellent accuracy for measuring lengths up to 2000 mm.

The passive ring-shaped position marker allows a mechanically decoupled measurement.

Material	Flange: stainless steel 1.4307 / AISI 304L
	Flange cover: AlSiMgBi
	Rod: stainless steel 1.4571 / AISI 316Ti
	Sealing: O-ring FKM 80, Supporting ring: PTFE
Mounting	Plugged into cylinders, secured in position with set screw M5 ISO 4026
Electrical connection	Connector M12x1, A-coded / Connector system M12x1, A-coded with lead wires / Cable 3x 0.5 mm² (AWG 20), PUR, unshielded
Mechanical Data	
Dimensions	See dimension drawing

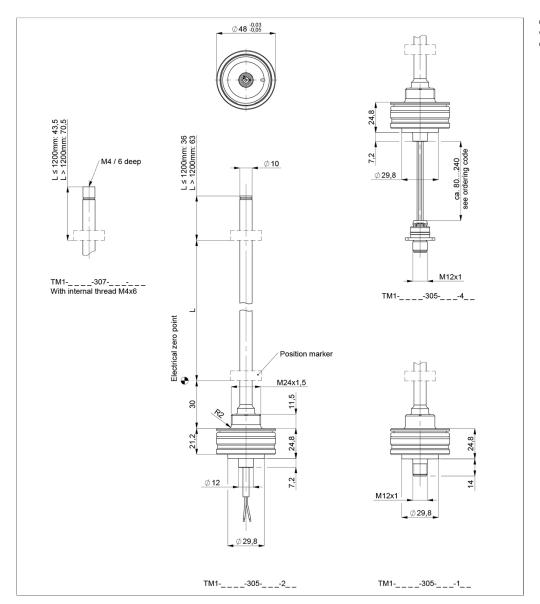


# Ordering Specifications





# Drawing



CAD data see www.novotechnik.de/en/download/caddata/



# **Technical Data**

TM1305-85	
0.25 4.75 V	0.1 10 V
0.5 4.5 V	
≥ 10 kΩ	
0.5 kHz	
0 50 mm up to 0 2000 mm	
≤ ±0.04 %FS (min. 300 μm)	
±1 mm	
≤ 0.1 mm	
≤ ±0.1 mm	
≤ ±0.1 mm	
typ. 50 ppm/K (min. 0.01 mm/K)	
12/24 VDC (8 32 VDC)	24 VDC (16 34 VDC)
≤ 10% Ub	·
< 1 W	
36 VDC (permanent)	
ves (-36 VDC)	
≥ 10 MΩ	
=	
Mechanically unlimited	
20 g, 10 2000 Hz, Amax = 0.75 mm	
100 g, 11 ms (single hit)	
IP67 (Connector system M12, fastened, when correctly fitted in cy	vlinder: IP69)
-40 +105°C (connector M12 / cable), -40 +85°C (connector	system M12)
0 95 % R.H. (no condensation)	<u> </u>
≤ 350 bar	
≤ 450 bar	
> 700 bar	
Mechanically unlimited	
	ems, please contact us
* * *	
0.10 / 50.10	
8 kV / 15 kV	
100 V/m	
200 V/m	
Level 4	Level 5
(1, 2a, 2b, 3a, 3b) Level 4	
(4, 5) Level 4	
Level 3	
Level 4	
<del></del>	
The EMC measurements are conducted in a reference cylinder. The	ne EMC properties can deviate when using different cylinders.
	≥ 10 kΩ  0.5 kHz  0 50 mm up to 0 2000 mm  ≤ ±0.04 %FS (min. 300 μm)  ±1 mm  ≤ 0.1 mm  ≤ ±0.1 mm  typ. 50 ppm/K (min. 0.01 mm/K)  12/24 VDC (8 32 VDC)  ≤ 10% Ub  < 1 W  36 VDC (permanent)  yes (-36 VDC)  yes (output vs GND and supply voltage up to 36 VDC)  ≥ 10 MΩ  Mechanically unlimited  20 g, 10 2000 Hz, Amax = 0.75 mm  100 g, 11 ms (single hit)  IP67 (Connector system M12, fastened, when correctly fitted in cy-40 +105°C (connector M12 / cable), -40 +85°C (connector 0 95 % R.H. (no condensation)  ≤ 350 bar  > 450 bar  > 700 bar  Mechanically unlimited  If you need assistance in using our products in safety-related syst 346 years  8 kV / 15 kV  100 V/m  200 V/m  Level 4  (1, 2a, 2b, 3a, 3b) Level 4  (4, 5) Level 4  Level 3

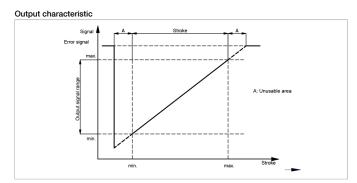
#### Connection Assignment

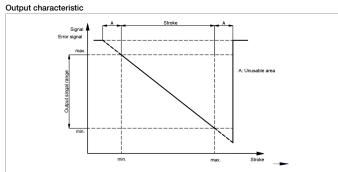
Connection Assignment					
Signal	Connector	Plug system	Cable		
	code 1	code 4	code 2		
Supply voltage Ub	Pin 1	Pin 1	BN		
GND	Pin 3	Pin 3	WH		
Signal output	Pin 2	Pin 2	GN		
Do not connect	Pin 4	Pin 4	-		





Technical Data Output Characteristics

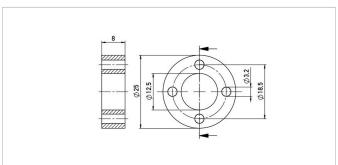






### **Position Markers**





Ring position marker for fixation with screws M3

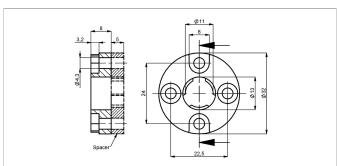
Material PA6-GF Weight approx. 12 g Operating temp. -40 ... +100°C Surface pressure max. 40 N/mm² Fastening torque max. 100 Ncm

of mounting

P/N Pack. unit [pcs]

400005697





#### Z-TH1-P19

#### Z-TH1-PD19 With spacer

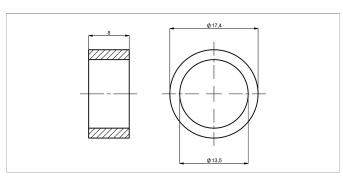
Ring position marker for fixation with screws M4,

optionally with or without spacer

PA6-GF, Spacer: POM-GF Material Weight approx. 14 g Operating temp. -40 ... +100°C Surface pressure max. 40 N/mm² Fastening torque max. 100 Ncm

Pack. unit P/N Spacer [pcs] 400005698 400107117 incl.





### Z-TH1-P30

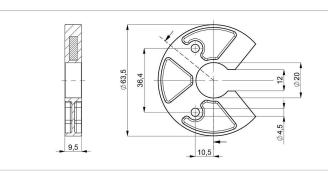
Ring position marker for mounting via lock

washer and retaining ring

Material NdFeB bonded (EP) Weight approx. 5 g Operating temp. -40 ... +100°C Surface pressure max. 10 N/mm² P/N Pack. unit [pcs]

400106139





U-shaped position marker for fixation with M4 screws

Caution: for dimension of electrical zero point please follow the user manual!

PA6-GF Operating temp. -40 ... +105°C Surface pressure max. 40 N/mm² Fastening torque max. 100 Ncm

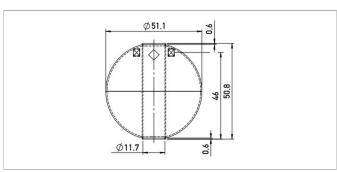
of mounting

Pack. unit [pcs] 400105076



## **Position Markers**





#### Z-TH1-P22

Ball-type floating position marker Material Stainless steel 1.4571 Weight approx. 42 g Operating temp. -40 ... +100°C Compression ≤ 60 bar

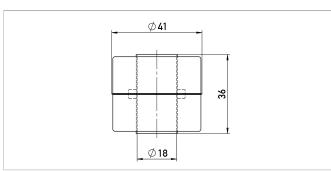
strength

720 kg/m<sup>3</sup> Density Immersion depth 36.7 mm

in water

P/N Pack. unit [pcs] 400056045



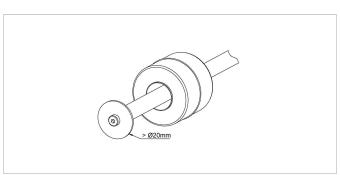


#### Z-TH1-P21

Cylinder floating position marker Stainless steel 1.4404 Material Weight approx. 20 g Operating temp. -40 ... +100°C Compression ≤ 8 bar strength Density 740 kg/m<sup>3</sup>

Immersion depth approx. 26.6 mm in water

P/N Pack. unit [pcs] 400056044

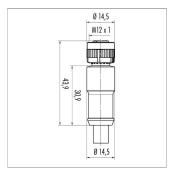


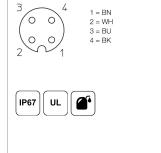
When using floating position markers, we recommend to secure the marker against loss with a washer at the rod end. For this purpose, a sensor version with inner thread at the rod end is required (s. ordering code).



# Connector System M12







#### EEM-33-35/36/37

M12x1 Mating female connector, 4-pin, straight, A-coded, with molded cable, not shielded, IP67,

open ended

Plug housing PA

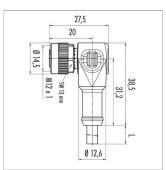
Cable sheath PUR, Ø = max. 6 mm,

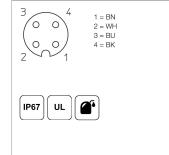
-40 ... +85°C (fixed)

Lead wires PP, 0.34 mm²

P/N	Type	Length
400056135	EEM-33-35	2 m
400056136	EEM-33-36	5 m
400056137	EEM-33-37	10 m







#### EEM-33-38/39/40

M12x1 Mating female connector, 4-pin, angled, A-coded, with molded cable, not shielded, IP67, open ended

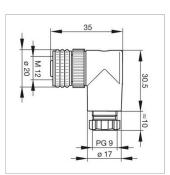
Plug housing PA

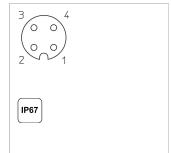
Cable sheath PUR,  $\emptyset = \text{max. 6 mm}$ ,

-40 ... +85°C (fixed) PP, 0.34 mm<sup>2</sup>

P/N	Туре	Length	
400056138	EEM-33-38	2 m	
400056139	EEM-33-39	5 m	
400056140	EEM-33-40	10 m	







## EEM-33-89

Lead wires

M12x1 Mating female connector, 4-pin, angled, A-coded, with coupling nut, screw termination, IP67, not shieldable Operating temp. -25 ... +90°C

Plug housing PBT

Plug housing PBT

For wire gauge 6 ... 8 mm, max. 0.75 mm<sup>2</sup>

P/N Type 400005634 EEM-33-89

IP67 Protection class IP67 DIN EN 60529





Very good Electromagnetic Compatibiliy (EMC) and shield systems



Very good resistance to oils, coolants and lubricants



Suited for applications in dragchains



UL - approved





Novotechnik Messwertaufnehmer OHG P.O.Box 4220 73745 Ostfildern (Germany) Horbstrasse 12 73760 Ostfildern (Germany) Phone +49 711 4489-0 Fax +49 711 4489-118 info@novotechnik.de www.novotechnik.de



© Jul 2, 2020