


NOVOSTRICTIVE Transducer Touchless

TM1 Screw flange Voltage Industrial







Special Features

- Compact design for tight spaces
- Touchless magnetostrictive measurement technology
- Operating pressure up to 350 bar, peaks up to 450 bar
- Non-contacting position detection with ring-shaped position marker
- Unlimited mechanical life
- No velocity limit for position marker
- Absolute output
- Outstanding accuracy performance up to 0.04 %
- Wide range of supply voltage
- Optimized for use in industrial applications
- Other configurations see separate data sheets

Applications

- Manufacturing Engineering
- Level measurement
- Actuators

The absolute linear transducer TM1 enables a compact and cost-effective position measurement. It consists of a stainless steel flange welded to a pressure-resistant rod and can therefore be used under harsh environmental conditions.

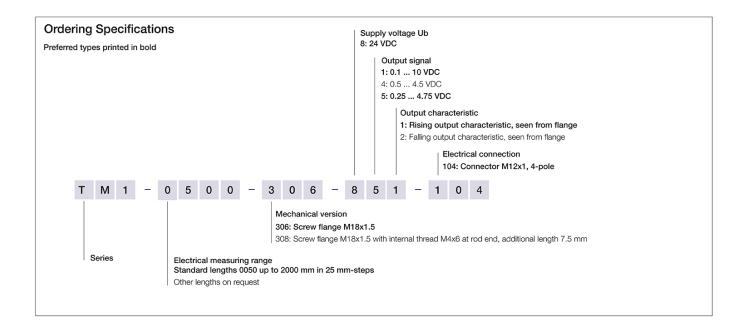
The magnetostrictive measuring technology offers excellent accuracy for measuring lengths up to 2000 mm.

The passive ring-shaped position marker allows a mechanically decoupled measurement.

Description	
Material	Flange: stainless steel 1.4307 / AISI 304L
	Flange cover: AlSiMgBi
	Rod: stainless steel 1.4571 / AISI 316Ti
	Sealing: O-ring NBR 90 SH A
Mounting	Screwed via thread M18x1.5
Electrical connection	Connector M12x1, A-coded
Mechanical Data	
Dimensions	See dimension drawing

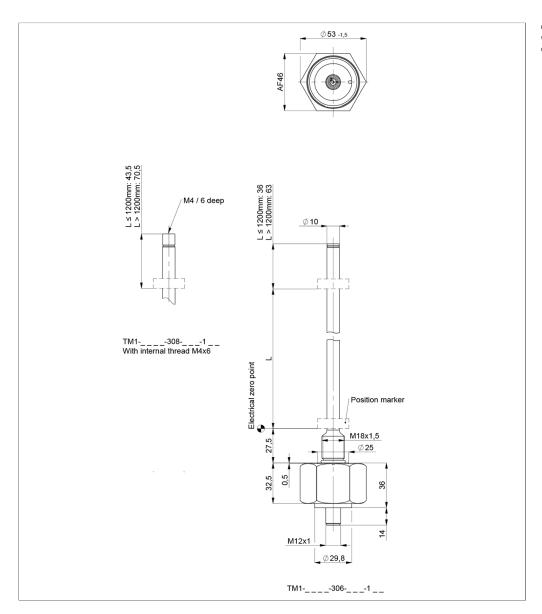


Ordering Specifications





Drawing



CAD data see www.novotechnik.de/en/download/caddata/



Technical Data

Туре	TM1306-84104	TM1306-81104	
	TM1306-85104		
Output signal	0.25 4.75 V	0.1 10 V	
	0.5 4.5 V		
Load	≥ 10 kΩ		
Sampling rate / Update rate	0.5 kHz		
Electrical measuring range (dim. L)	0 50 mm up to 0 2000 mm		
Absolute linearity	≤ ±0.04 %FS (min. 300 µm)		
Tolerance of electr. zero point	±1 mm		
Resolution	≤ 0.1 mm		
Repeatability	≤ ±0.1 mm		
Hysteresis	≤ ±0.1 mm		
Temperature error	typ. 50 ppm/K (min. 0.01 mm/K)		
Supply voltage Ub	12/24 VDC (8 32 VDC)	24 VDC (16 34 VDC)	
Supply voltage ripple	≤ 10% Ub		
Power drain w/o load	< 1 W		
Overvoltage protection	36 VDC (permanent)		
Polarity protection	yes (-36 VDC)		
Short circuit protection	yes (output vs GND and supply voltage up to 36 VDC)		
Insulation resistance (500 VDC)	≥ 10 MΩ		
Environmental Data			
Max. operational speed	Mechanically unlimited		
Vibration IEC 60068-2-6	20 g, 10 2000 Hz, Amax = 0.75 mm		
Shock IEC 60068-2-27	100 g, 11 ms (single hit)		
Protection class DIN EN 60529	IP67		
Operating temperature	-40 +105°C		
Operating humidity	0 95 % R.H. (no condensation)		
Working pressure	≤ 350 bar		
Pressure peaks	≤ 450 bar		
Burst pressure	> 700 bar		
Life	Mechanically unlimited		
Functional safety	If you need assistance in using our products in safety-rela	ted systems, please contact us	
MTTF (IEC 60050)	346 years		
EMC Compatibility			
EN 61000-4-2 ESD (contact/air discharge)	4 kV, 8 kV		
EN 61000-4-3 Electromagnetic fields (RFI)	10 V/m		
EN 61000-4-4 Fast transients (burst)	1 kV		
EN 61000-4-6 Cond. disturbances (HF fields	s) 10 V eff.		<u> </u>
EN 55016-2-3 Radiated disturbances	Industrial and residential area		

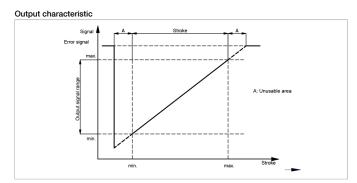
Connection Assignment

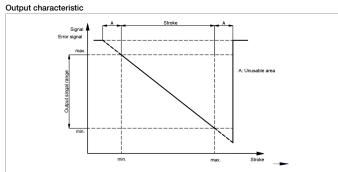
Signal	Connector
	code 1
Supply voltage Ub	Pin 1
GND	Pin 3
Signal output	Pin 2
Do not connect	Pin 4
	Connect cable shielding to protection earth





Technical Data Output Characteristics

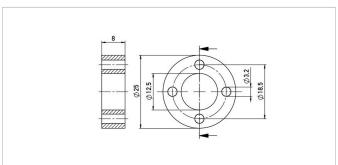






Position Markers





Ring position marker for fixation with screws M3

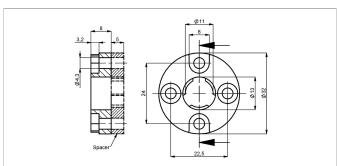
Material PA6-GF Weight approx. 12 g Operating temp. -40 ... +100°C Surface pressure max. 40 N/mm² Fastening torque max. 100 Ncm

of mounting

P/N Pack. unit [pcs]

400005697





Z-TH1-P19

Z-TH1-PD19 With spacer

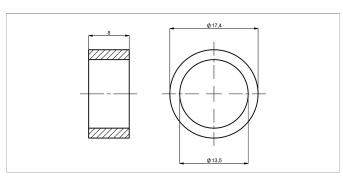
Ring position marker for fixation with screws M4,

optionally with or without spacer

PA6-GF, Spacer: POM-GF Material Weight approx. 14 g Operating temp. -40 ... +100°C Surface pressure max. 40 N/mm² Fastening torque max. 100 Ncm

Pack. unit P/N Spacer [pcs] 400005698 400107117 incl.





Z-TH1-P30

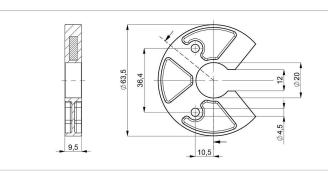
Ring position marker for mounting via lock

washer and retaining ring

Material NdFeB bonded (EP) Weight approx. 5 g Operating temp. -40 ... +100°C Surface pressure max. 10 N/mm² P/N Pack. unit [pcs]

400106139





U-shaped position marker for fixation with M4 screws

Caution: for dimension of electrical zero point please follow the user manual!

PA6-GF Operating temp. -40 ... +105°C Surface pressure max. 40 N/mm² Fastening torque max. 100 Ncm

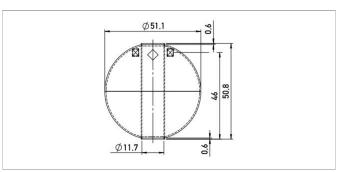
of mounting

Pack. unit [pcs] 400105076



Position Markers





Z-TH1-P22

Ball-type floating position marker

Material Stainless steel 1.4571

Weight approx. 42 g

Operating temp. -40 ... +100°C

Compression ≤ 60 bar

strength

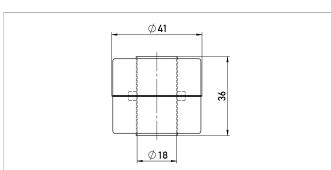
Density 720 kg/m³ Immersion depth 36.7 mm

in water

 P/N
 Pack. unit [pcs]

 400056045
 1





Z-TH1-P21

Cylinder floating position marker

Material Stainless steel 1.4404

Weight approx. 20 g

Operating temp. -40 ... +100°C

Compression ≤ 8 bar

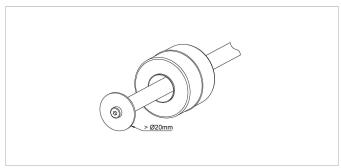
strength

Density 740 kg/m³ Immersion depth approx. 26.6 mm

in water

P/N Pack. unit [pcs]

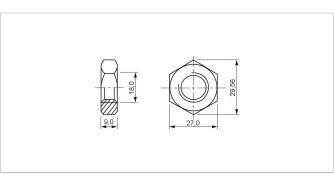
400056044



When using floating position markers, we recommend to secure the marker against loss with a washer at the rod end.

For this purpose, a sensor version with inner thread at the rod end is required (s. ordering code).





Z-TH1-M01

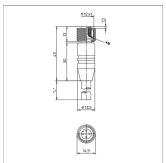
Lock nut ISO 8675, M18x1.5-A2

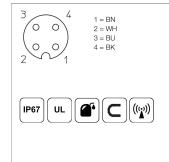
P/N	Pack. unit [pcs]	
400056090	1	

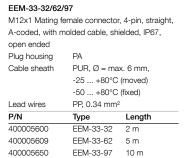


Connector System M12

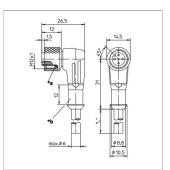


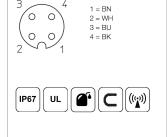












EEM-33-33/63/99

M12x1 Mating female connector, 4-pin, angled, A-coded, with molded cable, shielded, IP67,

open ended

Plug housing PA

Cable sheath PUR, \emptyset = max. 6 mm, -25 ... +80°C (moved)

-50 ... +80°C (fixed)

Lead wires PP, 0.34 mm²

P/N	Туре	Length	
400005601	EEM-33-33	2 m	_
400005610	EEM-33-63	5 m	
400005696	EEM-33-99	10 m	

IP67 Protection class IP67 DIN EN 60529

IP68 Protection class IP68 DIN EN 60529



Very good Electromagnetic Compatibiliy (EMC) and shield systems



Very good resistance to oils, coolants and lubricants



Suited for applications in dragchains



UL - approved





Novotechnik Messwertaufnehmer OHG P.O.Box 4220 73745 Ostfildern (Germany) Horbstrasse 12 73760 Ostfildern (Germany) Phone +49 711 4489-0 Fax +49 711 4489-118 info@novotechnik.de www.novotechnik.de



© Jul 8, 2020