

NOVOTURN Multiturn Sensor Non-contacting

RSM-2800

SPI

Industrial









Special Features

- Non-contacting, magnetic
- Long life
- Measuring range 5040° or 5760° (14 or 16 turns)
- True-Power-On system: counts turns even when not powered. Patented non-volatile technology does not require gears or batteries
- Available with push-on coupling or marked shaft
- Easy mounting
- Protection class IP54 up to IP67
- Resolution up to 18 bits
- Linearity up to ±0,03 %
- Other configurations see separate data sheets

Applications

- Mechanical engineering
- Mobile machinery
- Driveline or steering systems
- Wire-actuated encoders
- Gate drives
- Motor sports

Multiturn sensors that use the GMR technology (giant magneto resistance), provide absolute position values, do not require any reference signals and need no power supply or buffer battery for detecting the revolutions. The fact that rotations are detected even unpowered and the sensor does not lose its position information during a power failure, makes the RSM-2800 with its diameter of only 28 mm an extremely compact real True-Power-On rotary sensor.

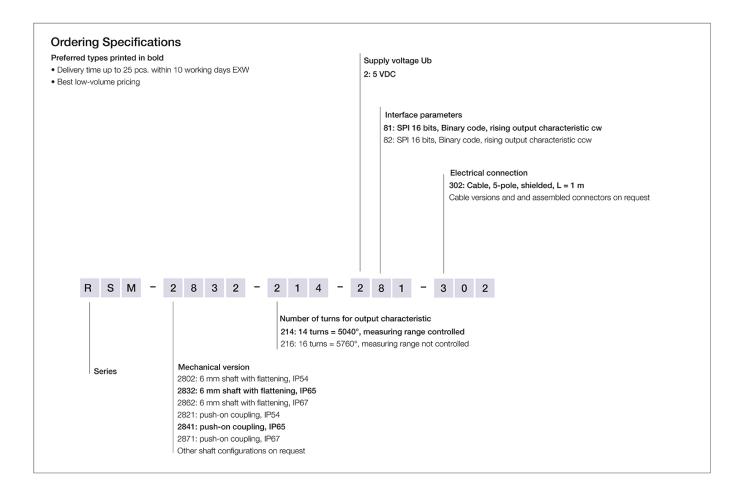
The sensor operates magnetically and thus contactless allowing an extremely long life.

The sensor is able to detect angular positions over up to 16 revolutions with a high resolution up to 18 bits.

Description	
Material	Housing: high grade, temperature resistant plastic PPS-GF40/SF50
	Shaft: stainless steel, X8CrNiS18-9 1.4305
Mounting	With 2 screws M4 and washers
Fastening torque of mounting	max. 180 Ncm
Bearing	Sintered bronze bushing
Electrical connection	Cable 5x 0.14 mm² (AWG 26), PUR, shielded
Mechanical Data	
Dimensions	See dimension drawing
Mechanical travel	360° continuous
Permitted shaft load	20 N (axial / radial)
static or dynamic	
Torque	0.15 Ncm (IP54), 0.5 Ncm (IP65), 1.0 Ncm (IP67)
Weight	approx. 50 g

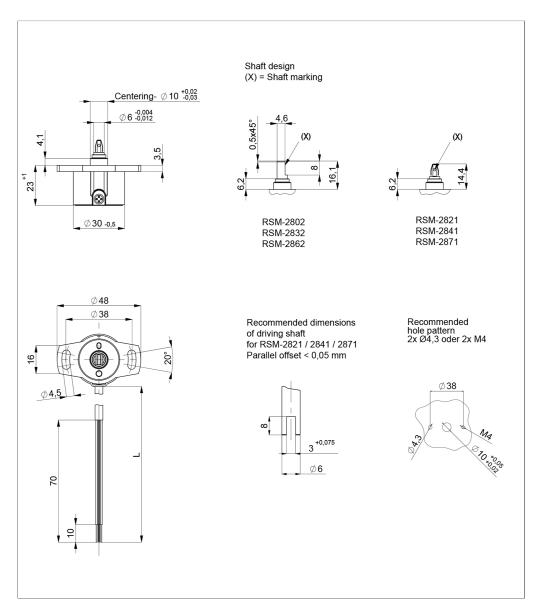


Ordering Specifications





Drawing



CAD data see www.novotechnik.de/en/download/caddata/



When the marking of the shaft is pointing towards the electrical outlet, the sensor output is located on an integer turn position.



Technical Data

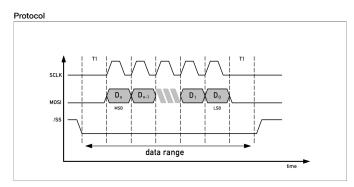
Туре	RSM-28228
Protocol	SPI
Coding	Binary
Level	TTL level (see manual Multiturn SPI Detail)
Update rate (internal)	1 kHz
Resolution	16 bits over the entire measuring range
Measuring range	14 turns = 5040°, measuring range controlled
	16 turns = 5760°, measuring range not controlled
Absolute linearity	14 turns: ≤ ±0,036 %FS
	16 turns: ≤ ±0,031 %FS
Repeatability	≤ ±0.5°
Hysteresis	≤±1°
Temperature error	±0.1 %FS
Supply voltage Ub	5 VDC (4.5 5.5 VDC)
Current consumption w/o load	typ. 25 mA
Polarity protection	yes (supply lines and outputs)
Short circuit protection	yes (vs. GND and supply voltage Ub)
Max. clock rate	100 kHz
Insulation resistance (500 VDC)	≥ 10 MΩ
Environmental Data	
Max. operational speed	800 rpm
Vibration IEC 60068-2-6	20 g, 5 2000 Hz, Amax = 0.75 mm
Shock IEC 60068-2-27	50 g, 6 ms
Protection class DIN EN 60529	IP54 / IP65 / IP67
Operating temperature	-40 +85°C
Insensitivity to magnetic DC fields	< 15 mT
Life	> 50 Mio. movements (mechanically)
MTTF (IEC 60050)	193 years
EMC Compatibility	
EN 61000-4-2 ESD (contact/air discharge)	4 kV, 8 kV
EN 61000-4-3 Electromagnetic fields (RFI)	10 V/m
EN 61000-4-4 Fast transients (burst)	1 kV
EN 61000-4-6 Cond. disturbances (HF fields	
EN 61000-4-8 Magnetic fields	30 A/m
EN 55016-2-3 Radiated disturbances	Industrial and residential area

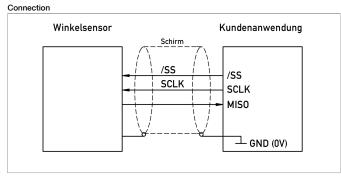
Connection Assignment

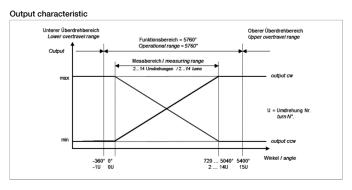
Connection Assignment	
Signal	Cable
	code 3
Supply voltage Ub	GN
GND	BN
MISO	YE
SCLK	GY
/SS (slave select)	WH
	Connect cable shielding to GND

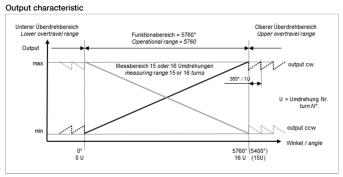


Technical Data Output Characteristics





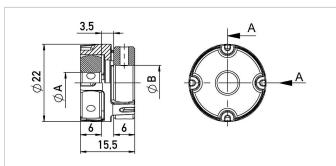






Sensor Mounting





7-106-G-

Backlash-free, double cardanic shaft coupling for \emptyset 6 mm to \emptyset 6 mm, \emptyset 6.35 mm or \emptyset 10 mm, mounting via 2 threaded pins with internal

hexagon

 $\begin{array}{ll} \mbox{Material} & \mbox{Aluminium, PEEK} \\ \mbox{Operating temp.} & -40 \dots +160 ^{\circ} \mbox{C} \\ \mbox{Transferable} & \leq 1 \mbox{ Nm} \end{array}$

torque

 Displacement
 rad. ≤ 0.1 mm, angl. ≤ 0.45°

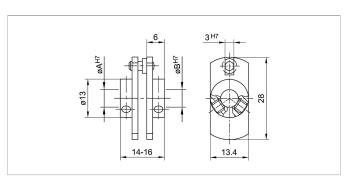
 P/N
 Type
 ØA / ØB [mm]

 400103910
 Z-106-G-6
 6 / 6

 400103912
 Z-106-G-6,35
 6 / 6.35

 400103913
 Z-106-G-10
 6 / 10





Z-104-G-6

Fork coupling with low backlash for Ø6 mm. Mounting with 2 cylinder head screws M3 with internal hexagon.

Angle screwdriver DIN 911 AF 1.5 included in

delivery.

Material Stainless Steel, driving pin

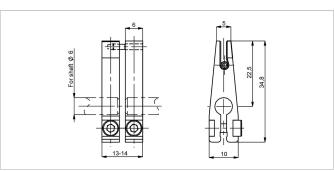
polished

Displacement ≤ 1 mm

 P/N
 Type
 ØA / ØB [mm]

 400005690
 Z-104-G-6
 6 / 6





Z-105-G-6

Backlash-free fork coupling for Ø6 mm. Mounting with 1 cylinder head screw M3 with internal hexagon.

Angle screwdriver DIN 911 AF 2.5 included in

delivery. Material

Aluminium, anodized (black)

Driving pin and spring

hardened ≤ 5 Ncm

Transferable torque

Displacement ≤ 1 mm

P/N Type 400005691 Z-105-G-6



Connecting Options on request



M12 connector

- Customized lengths
- 3-, 4-, 6- and 8-pole versions
- Protection class IP68
- Ordering codes of standard versions see ordering specifications



Molex Mini Fit jr.

- Customized length and lead wires
- 3-, 4- and 6-pole versions
 On request



Tyco AMP Super Seal

- Pin- and bushing housing
- Customized lengths
- 3-, 4- and 6-pole versions
- Protection class IP67
- On request



- Molex Mini Fit jr.

 Customized length and lead wires

 3-, 4- and 6-pole versions



Deutsch DTM 04

- Pin- and bushing housing
 Customized lengths
 3-, 4- and 6-pole versions

- Protection class IP67
- On request



ITT Cannon Sure Seal connector

- Customized lengths
- 3-, 4- and 6-pole versions



- Protection class IP67



Novotechnik Messwertaufnehmer OHG P.O.Box 4220 73745 Ostfildern (Germany) Horbstrasse 12 73760 Ostfildern (Germany) Phone +49 711 4489-0 Fax +49 711 4489-118 info@novotechnik.de www.novotechnik.de



© Jun 26, 2020