## Workplace-system luminaire Tameto - SAHQ 66 RD

## 113037000-00577620



work equipment connected load Power consumption luminous flux luminous efficacy colour temperature color rendering index (CRI) glare control System of protection class of protection technology operation luminaire body weight (net) mains supply

light source

Fastening special features

Waldmann W

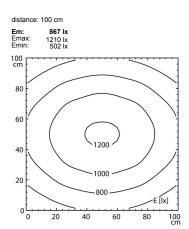
ENGINEER OF LIGHT.

LED Energy efficiency category A/A+/A++ electronic ballast 220-240 V; 50/60 Hz approx. 26 W approx. 2150 lm approx. 82 lm/W neutral white, approx. 4000 K >= 80 conical prismatic screen IP20 L continuously dimmable rocker switch aluminium/plastic, anodised, aluminium coloured anodised approx. 4.5 kg connection box, built-in plug GST 18i3F REV screw down lash through-wired

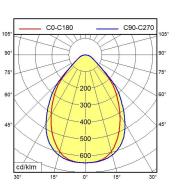
For

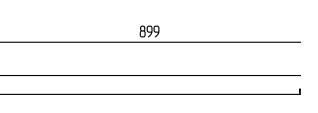
GST 18i3F REV

## illuminance



## luminous intensity





Errors and technical changes excepted. Images can vary from original. Photometric and electrical data may vary due to component tolerances.