

ENGINEER OF LIGHT.



light source

Energy efficiency category A/A+/A++ work equipment electronic ballast connected load 220-240 V; 50/60 Hz **Power consumption** approx. 18 W luminous flux approx. 1450 lm luminous efficacy approx. 80 lm/W

colour temperature neutral white, approx. 4000 K

color rendering index (CRI) >= 80

glare control

mains supply

Fastening

System of protection IP20 class of protection switchable

technology operation rocker switch

aluminium/plastic, anodised, aluminium coloured anodised luminaire body weight (net)

conical prismatic screen

approx. 3.4 kg

connection box, built-in plug

GST 18i3F REV screw down lash special features through-wired



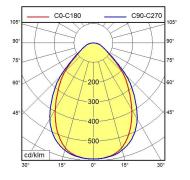
GST 18i3F REV

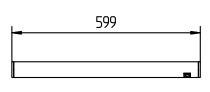
illuminance

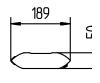
Em: Emax: Emin: 100 cm 80 60 40 20

40

luminous intensity







80

60