## NPF-120D series





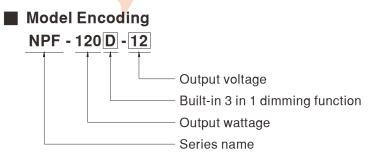
### Features

- Universal AC input / Full range (up to 305VAC)
- Built-in active PFC function
- High efficiency up to 91%
- Protections: Short circuit / Over load / Over voltage
  - / Over temperature
- Cooling by free air convection
- Fully isolated plastic case
- Fully encapsulated with IP67 level
- Class II power unit, no FG
- Built-in 3 in 1 dimming function (0~10Vdc or PWM signal or resistance)
- Suitable for dry / damp / wet locations
- No load power consumption<0.5W
- 5 years warranty

### Description

NPF-120D is one 120W waterproof single-output LED power supply series. In addition to the fundamental LED driving function, NPF-120D is equipped with a built-in 3 in 1 dimming function (0~10Vdc, PWM signal or resistance) that simplifies the brightness adjustment for system designers so as to achieve light reduction and energy conservation. The entire series adopts the universal input range from 90VAC to 305VAC and incorporates the built-in PFC function. The enclosure design is a 94V-0 flame retardant plastic case. The interior is fully potted with silicone that enhances the heat dissipation and allows the power supply to meet the anti-vibration demand up to 5G; it also thus conforms to IP67 level, enabling NPF-120D to be used in a highly dusty and highly humid harsh environment.

Providing a high efficiency up to 91% and a low no load power consumption below 0.5W, NPF-120D can satisfy the energy saving demand for the new generation LED lighting. The class design (without FG pin) and the double insulation weather-resistant cable (SJTW) on the input side make it convenient for users to flexibly install on various types of lighting systems. The entire series can operate under the temperature between  $-40^{+70}$  and comply with the relevant global lighting safety certification.



### Applications

- Indoor LED lighting
- LED lighting decorative
- Architecture lighting
- Moving sign
- Tunnel lighting



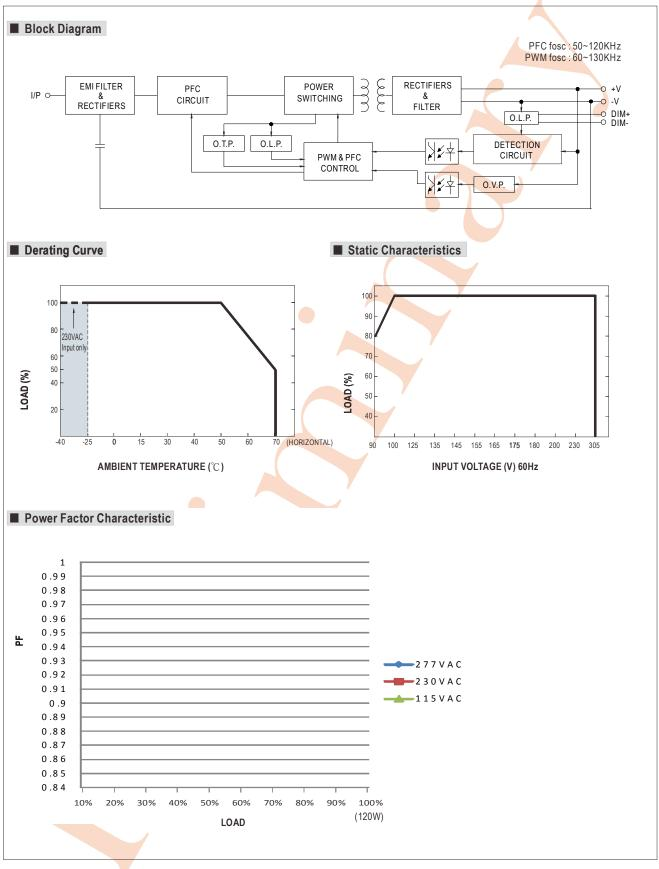
#### **SPECIFICATION**

MODEL		NPF-120D-12	NPF-120D-15	NPF-120D-20	NPF-120D-24	NPF-120D-30	NPF-120D-36	NPF-120D-42	NPF-120D-48	NPF-120D-54				
OUTPUT	DC VOLTAGE	12V	15V	20V	24V	30V	36V	42V	48V	54V				
	CONSTANT CURRENT REGION	7.2~12V	9~15V	12 ~ 20V	14.4 ~ 24V	18 ~ 30V	21.6 ~ 36V	25.2 ~ 42V	28.8~48V	32.4 ~ 54V				
	RATED CURRENT	10A	8A	6A	5A	4A	3.4A	2.9A	2.5A	2.3A				
	RATED POWER	120W	120W	120W	120W	120W	122.4W	121.8W	120W	124.2W				
	RIPPLE & NOISE (max.) Note.2	150mVp-p	150mVp-p	150mVp-p	150mVp-p	200mVp-p	200mVp-p	250mVp-p	250mVp-p	350mVp-p				
	VOLTAGE TOLERANCE Note.3	±4.0%	±4.0%	±4.0%	±4.0%	±3.0%	±2.0%	±1.0%	±1.0%	±1.0%				
	LINE REGULATION	±0.5%	±0.5%	±0.5%	±0.5%	±0.5%	±0.5%	±0.5%	±0.5%	±0.5%				
	LOAD REGULATION	±2.0%	±1.5%	±1.0%	±0.5%	±0.5%	±0.5%	±0.5%	±0.5%	±0.5%				
	SETUP, RISE TIME Note.4	500ms, 80ms at 95% load 230VAC / 115VAC												
	HOLD UP TIME (Typ.)	16ms/230VAC 16ms/115VAC at full load												
	VOLTAGE RANGE	90 ~ 305VAC 127 ~ 431VDC												
	FREQUENCY RANGE	47 ~ 63Hz												
	POWER FACTOR (Typ.)	PF>0.97/115VAC, PF>0.96/230VAC, PF>0.94/277VAC at full load (Please refer to "Power Factor Characteristic" curve												
	TOTAL HARMONIC DISTORTION THD< 20% when output loading ≥ 60% at 115VAC/230VAC input and output loading ≥ 75% at 277VAC input													
INPUT	EFFICIENCY (Typ.)	89%	89%	89%	90%	90%	90%	90%	91%	91%				
	AC CURRENT (Typ.)	1.3A / 115V/	AC 0.65	A / 230VAC	0.55A/2	77VAC								
	INRUSH CURRENT(Typ.)	COLD START 40A(twidth= J s measured at 50% lpeak) at 230VAC												
	LEAKAGE CURRENT	<0.25mA/277VAC												
		95 ~ 108%												
	OVER CURRENT	Protection type : Constant current limiting, recovers automatically after fault condition is removed												
PROTECTION		15 ~ 17V	17.5 ~ 21V		28 ~ 34V	34 ~ 40V	41 ~ 46V	46 ~ 54V	54 ~ 60V	59~66V				
	OVER VOLTAGE	Protection ty	/pe : Shut do	wn o/p voltag	e, re-power o	n to recover								
	OVER TEMPERATURE	Protection type : Shut down o/p voltage, re-power on to recover Shut down o/p voltage, re-power on to recover												
-	WORKING TEMP.	-40 ~ +70ÿ (Refer to "Derating Curve")												
	WORKING HUMIDITY	20 ~ 95% RH non-condensing												
	STORAGE TEMP., HUMIDITY													
	TEMP. COEFFICIENT	±0.03%/°C (0~50°C)												
	VIBRATION		· /	cvcle, period	for 72min.e	ach along X.	Y. Z axes							
	SAFETY STANDARDS			· ·				V62384 inde	pendent IP6	7 approved				
	WITHSTAND VOLTAGE	UL8750, CSA C22.2 No. 250.13-12, ENEC EN61347-1, EN61347-2-13, EN62384 independent, IP67 approved												
SAFETY &	ISOLATION RESISTANCE		)M Ohms / 50		70% RH									
EMC	EMC EMISSION			,		60% load) · F	N61000-3-3							
		Compliance to EN55015, EN61000-3-2 Class C (Ў60% load) ; EN61000-3-3 Compliance to EN61000-4-2,3,4,5,6,8,11; EN61547, light industry level(surge 2KV), criteria A												
	MTBF	K hrs mir		= 2,0,=,0,0,0,0 BK-217F (25)		r, light maast	ry lovel(surge	5 21(1), 011(01						
OTHERS	DIMENSION		5mm (L*W*H)		"									
	PACKING	Kg	///// (2 11 11)											
	1. All parameters NOT sp		tioned are n	neasured at	230VAC inc	out, rated loa	and $25$	of ambient te	emperature.					
NOTE	2. Ripple & noise are me									arallel				
	capacitor.	7												
	<ol> <li>Tolerance : includes set up tolerance, line regulation and load regulation.</li> <li>Length of set up time is measured at cold first start. Turning ON/OFF the power supply may lead to increase of the set up time.</li> </ol>													
	4. Length of set up time i	s measured	at cold first	start. Lurnir	IG UN/OFF t	ne power su	ipply may le	ad to increa	se of the se	t up time.				



120W Single Output Switching Power Supply

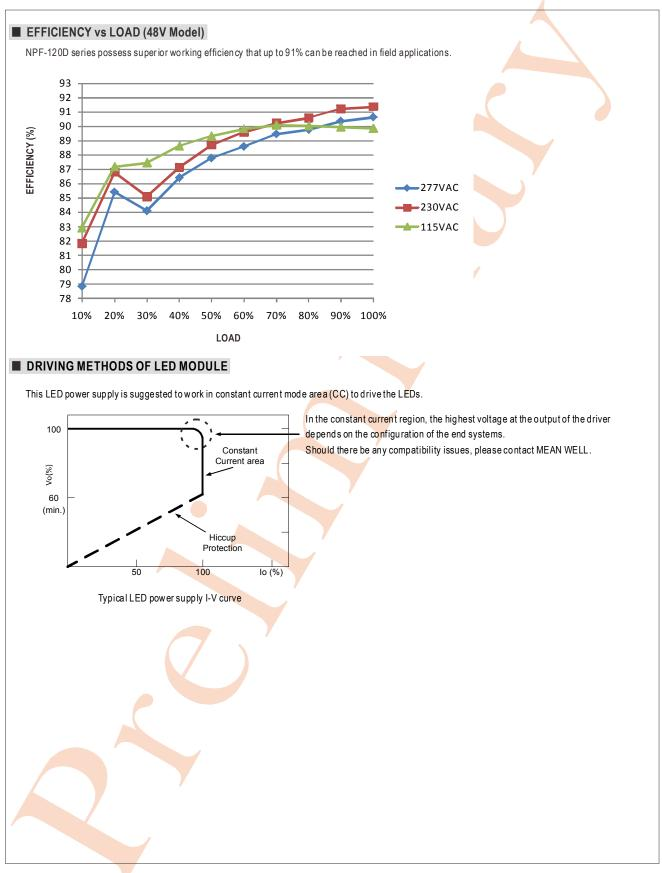
## NPF-120D series





### 120W Single Output Switching Power Supply

### NPF-120D series





# NPF-120D series

	<b>G OPERATION</b>													
AC/L(Brown)				NPF-120D										
														1+(Blue) 1-(White)
0 ~ 10Vd Ў Please D	in 1 dimming functior c or 10V PWM sign al O NOT con nect "DIM-	betweer -" to "-V"	n DIM+ ar	nd DIM			an be adj	usted thr	ough outp	out cable	by con ne	ecting a re	esistance or	
y Referenc	e resistance value fo	-		-		-	T					T		
Resistanc	e Single driver	Short	10KJ	20 KJ	30KJ	40 KJ	50KJ	60KJ	70KJ	80 KJ	90 K J	100KJ	OPEN	
value	Multiple drivers (N=driver quantity for synchronized dimming operation)	Short	10KJ/N	20KJ/N	30KJ/N	40KJ/N	50KJ/N	60KJ/N	70KJ/N	80KJ/N	90KJ/N	100 KJ/N		
	ge of rated current	0%	10%	20%	30%	40%	50 %	60%	70%	80%	90%	100%	95%~108%	
Ў 0~10V d	mming function for o	utputcur	rrentadju	stment (	Typical)									
Dimming	value	0 V	1V	2V	3V	4V	5V	6V	7V	8V	9V	10 V	OPEN	
Percenta	ge of rated current	0%	10%	20%	30%	40%	50%	60%	70%	80%	90 %	100%	95%~108%	
Ў 10V P W N	signal for output cur	rent adju	ustment (	Typical):	Frequenc	y range:	100 Hz ~ 3	3KHz						
Duty valu	e	0%	10%	20%	30%	40%	50%	60%	70%	80%	90%	100%	OPEN	
Percenta	ge of rated current	0%	10%	20%	30%	40%	50%	60%	70%	80%	90%	100%	95%~108%	
*														
	7											File Na	ime:NPF-120D-SPE	EC 2014-05-1



120W Single Output Switching Power Supply

## NPF-120D series

