IEC Low Voltage General Purpose Protection

Ferrule fuse-links

8x31 aM 400VAC from 1 to 12A

Ferraz Shawmut aM and gG fuse-links cover a wide range of physical sizes and ampere ratings for 400, 500, and 690VAC for protection in electrical distribution circuits and various industrial applications. Most ratings are available in size 8x31 and size 10x38 with an optional indicator, and in size 14x51 and 22x58 with an optional striker to activate an auxiliary contact. All cylindrical fuse-links have ceramic bodies and silver-plated ferrules. Our technology and process was designed to ensure highly reliable technical performance.



Benefits

Small size
Safest and most reliable protection system
High limiting and breaking capacity
Visual blown fuse indication
Low power dissipation

Size	Rated Voltage (V)		Class	Catalog Number	Reference Number
8x31	400	1	аМ	FR8AM40V1	C217168
8x31	400	2	аМ	FR8AM40V2	R218193
8x31	400	4	аМ	FR8AM40V4	S219229
8x31	400	6	аМ	FR8AM40V6	C222205
8x31	400	8	аМ	FR8AM40V8	F200749
8x31	400	10	аМ	FR8AM40V10	W201292
8x31	400	12	аМ	FR8AM40V12	V1007188

Applications

aM type for protection of motors, transformers and other loads with in-rush currents.

Ratings

400VAC 1 to 12A 20kA breaking capacity

Standards & Approvals

IEC 60269-1 & -2

RoHS Compliant



Related products

Fuse-holders: Modulostar® CMS8

Materials: body: ceramic Materials: contact: silver

plated copper

Product weight: 4.4g Packaging: 10 pieces

Dimensions (mm)



Size	Α	В	С
8x31	8.5	31.5	6.7



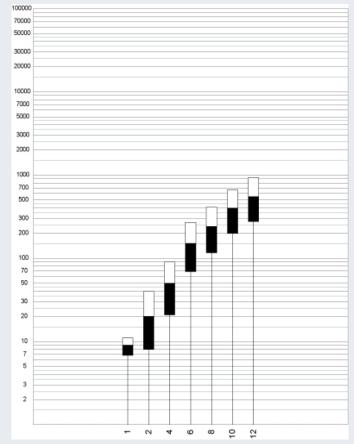
IEC Low Voltage General Purpose Protection Ferrule fuse-links



8x31 aM 400VAC from 1 to 12A

Size	Rated	Nominal	Breaking Capacity @	Watts Loss @
	Voltage (V)	Current (A)	Rated Voltage (kA)	100% In (W)
8x31	400	1	20	0.09
8x31	400	2	20	0.15
8x31	400	4	20	0.26
8x31	400	6	20	0.35
8x31	400	8	20	0.47
8x31	400	10	20	0.55
8x31	400	12	20	0.7

Characteristics I2t



Prearcing and Clearing I²t (A²s)

Nominal Current (A)

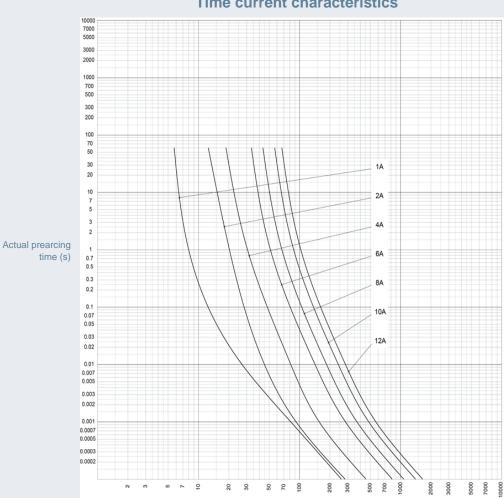


IEC Low Voltage General Purpose Protection Ferrule fuse-links



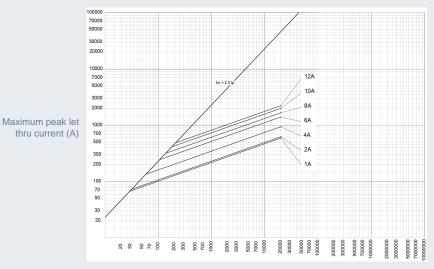
8x31 aM 400VAC from 1 to 12A

Time current characteristics



rms value of prearc current (A) ± 10%

Peak let thru characteristics



50 Hz rms symetrical prospective current (Ip) (A)

